Stability Analysis of Hybrid Catamaran Fishing Vessel

P I Santosa ⁽¹⁾, I K A P Utama ⁽²⁾ and T W Wuruk Pribadi⁽²⁾

⁽¹⁾ PhD Student, ⁽²⁾ Professor, and ⁽³⁾ Lecturer, Department of Naval Architecture and Shipbuilding Engineering, Institut Tenologi Sepuluh Nopember (ITS), Surabaya 6011, Indonesia

Abstract: The successful development of catamaran mode as passenger vessels has been extended to the development of catamaran fihing vessel. The study is combined with the development of hybrid power of the catamaran fihing vessel in order to minimize the use of fossil fuel and hence reduce greenhouse ga (GHG) effect. A combination power by using diesel engine, solar panels and sail is investigated. The study is focused on stability analysis with restriction to maintain its function as a fishing vessel.

Keywords : fishing vessel, hybrid power, stability, diesel engine, solar panel, sail.

1. Introduction

Development of environmentally friendly vessels has become very popular since the last 20 years. The reasons for this are attributed to the lack and high cost of oil. In the case of Indonesia, the situation has causal the fishermen into troubles with tendencies that they become bankrupt. There was a study reported that the growth of the construction of new fishing vessels in Indonesia reached about 6 % between 2001 and 2005 [1]. However, about half of those vessels have not been operated again recently the high cost of fuel oil.

Due to, there many efforts conducted by scientists, governments and IMO in order to reduce the spread of toxic gases to the atmosphere such as CO, CO_2 , SO_2 and NO_2 which is caused by the use of fossil fuels by ships [2]. A new term called EEDI (energy efficiency design index) has been introduced by the IMO

(international maritime organization) in 2009 in order to measure the level of efficiency of the power (SEEMP) and its effect to the green house gases (GHG) impact [3]. These findings indicate that the use of fossil fuels should be reduced into a certain level in order to maintain the environment clear and healthy.

Many efforts have been made in order to reduce the use of fuel oil. A number of power systems have been developed such the reuse of sails in combination with the use of marine diesel engine; this is later known as sail assisted engine [4]. The powering vessel without using engine and fuel oil has become more popular in connection with environmental issues, later known as green economy concept. They are: (1) the use of sail, solar powered boat and wave power mechanism individually and (2) the combination of two or three of them [30]. Although the results of those developments are still far from economic benefits, research and development of those power systems has been carried out very intensive around the world such as reported in [5, 6].

In term of the vessel itself, the use of catamaran type of vessel as medium- and high-speed passenger carriers has been popularly known and reported in many papers [7, 8 and 9]. Those successes are being considered with the possibility to apply it into the development of fishing vessels, some work on itreported in [37]. If it is successful, it can help thousands of Indonesian fishermen to survive as well

^{*} **Corresponding author:** Pramudya I Santosa, PhD student, research fields: naval architect and shipbuilding engineering and renewable energy. E-mail: <u>mpic_pramudya@yahoo.com</u>

as to reduce the effect of GHG hence cleaner and fresher.

2. LITERATURE REVIEW

2.1 The Catamaran Vessel

It has been reported in many papers that there is an increase growth on safer and more efficient ships and in particular as passenger carriers. Various types of vessel are further developed in order to satisfy those criteria. Among others, the concept of catamaran is preferred and becoming more popular [8][9][13][36]. In more details, the catamaran has unique characteristics in terms of stability, resistance, and seakeeping. Because the total width of catamaran is larger than that of equal monohull, this ship has better transverse stability [8].

2.2. Stability

Transverse Stability of vessel depends on KB, BM, KG and GM. Since Metacentre (M) is at the intersection of vertical lines through the centres of buoyancy in the initial and slightly inclined positions. GM is the most important.

As shown in Figure (A) and (B), a righting couple being formed when the vessel is heeled by the external force. The lever of the couple is known as the GZ or Righting lever. Stability or statical stability is the ability of a vessel to return to her initial position after being forcibly inclined. Moment of statical stability or righting moment is a measure of the vessel's ability to return to her initial position. It is always W*GZ tonnes-metres.

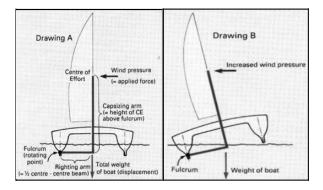


Fig.3 (A,) (B) - shows in a simple lever diagram the forces that act on a catamaran when sailing. (Source : Catamaran Stability, By James Wharram and Hanneke Boon,1991)

To balance :

3. METHODE

Stability analysis use Froude-Krylov Method.

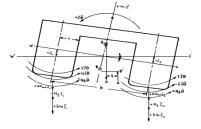


Fig.4 - Catamaran Moments and Forces

Useful formulae [34] :

KM = KB + BM	(6),	KM = KG + GM	(7)
Substitute (6) to (7) : GM	M = K	B + BM - KG	(8)
For a ship-shaped vessel	: KB	~ 0.535 x d at each WL	(9)
For a ship-shaped vessel	: BM	$_{\rm T} = {\rm C_W}^2 \ {\rm x} \ {\rm B}^2 / 12 \ {\rm x} \ {\rm d} \ {\rm x} \ {\rm C_B}$	(10)
For a ship-shaped vessel : E	BM _L =	$= 3 \ x \ C_W^2 \ x \ L^2 / 40 \ x \ d \ x \ C_B$	(11)
$GZ = GM x \sin \theta$			(12)
Righting moment = W x	GZ		(13)
$GZ = \sin \theta (GM + (BM x))$	tan ²	θ)/2	(14)

Useful formulae [35]:

$\label{eq:displaced} \text{Displ} \ (\text{mLDC}) \ = 2 \times \text{BWL} \ x \ \text{LWL} \times \ \text{T} \ c \times C \ p \times \text{Cm} \times 1025$	(15)			
Lwt (mLCC)= $0.7 \times mLDC$, after Construction	(16)			
Lwt (mmoc) = $0.8 \times m$ LDC, for stability	(17)			
BMT = 2[(BWL3 × LWL xCw2 / 12) +(LWL × BWL× Cw x				
$(0.5BCB)2)] \times (1025 / mLDC)$	(18)			
$BML = (2 \times 0.92 xLWL3 \times BWL \ x \ Cw2)/12 \ x(1025/mLDC \)$	(19)			

4. Result and Discussion

4.1 Set up Technical Data

Particulars of Boat :

Monohull : Lwl : 13.8 m, B : 2.88 m, H : 1.3 m, T : 0.65 m, Disp.: 11.80 ton, Cb : 0.498, Cp : 0,69, Cm : 0,69, Cwp : 0,72.

Catamaran : Lwl : 13.8 m, Bdemihull : 1.318 m, Btotal : 7.118 m, H : 1.44 m, T : 0.694 m, S/L : 0.4, Disp,demihull : 5.9 ton, Disp.total : 11.80 ton, Cb : 0.432, Cp : 0,550, Cm : 0,785, Cwp : 0,72.

4.2 Result

a. S/L = 0.2

φ'	GM	Stab. Statis	Stab. Dinamis	
		GZ	INT	
0	2.030	0	0	
15	1.840	0.477	0.477	
30	0.776	0.388	0.865	
45	-0.285	-0.201	0.663	
60	-0.898	-0.777	-0.114	
75	-1.347	-1.301	-1.415	
90	-1.735	-1.735	-3.150	

Tabel 1 Result stability calc. of Hibrid CFV S/L = 0.2

Tabel 1 shown Result stability calcculate of Hibrid CFV S/L = 0.2 use Froude-Krylov Method, and than that result convert to become Stability Curve as shown in fig. 5.

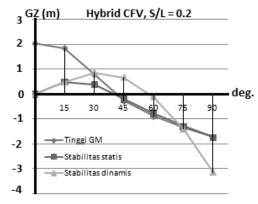


Figure.5 – Stability curve of Hybrid CFV, S/L = 0.2

Analysis :

The value of Initial Stabilty is positif, at Heel angel 0' GM value is 2.030. Pada harga roll angle of 15 'the value of GM fell to 1,840 and the return arm (GZ) has a value of 0.477 as well as the value of the dynamic stability = 0.477. On the roll angle 15 'static stability arm value equal to the value of dynamic stabiltas arms ship. GZ value = 0 at an angle of 46.12 shaky ', the value of GM = 0 at an angle of 38.70 shaky', dynamic stability Sleeve value = 0 at an angle of 48.11 shaky '. This means that the ship is really sinking in value roll angle of 48.11 'because it is intrinsically dynamic stabiltas an energy reserve that is used to return the ship to heel original position. Value of the dynamic stability of the arm is an integral of the value of static stability. According to CB Barras, the measurement arm roll static stability at small angles $(<15^{\circ})$ measured at Keel boats, while for large roll angles $(>15^0)$ measured at the center of gravity (KG) ship.

b. S/L = 0.3

ф'	GM	Stab. Statis	Stab. Dinamis	
		GZ	INT	
0	7.861	0	0	
15	3.747	0.970	0.970	
30	2.032	1.016	1.986	
45	0.440	0.311	2.298	
60	-0.479	-0.415	1.883	
75	-1.153	-1.114	0.769	
90	-1.735	-1.735	-0.966	

Tabel 2 Result of stability calc. of Hibrid CFV S/L = 0.3

Table 2 shows the results of stability calculations were computed using a hybrid CFV Froude-Krylov method, then from these results to curves stability as described in Figure 6.

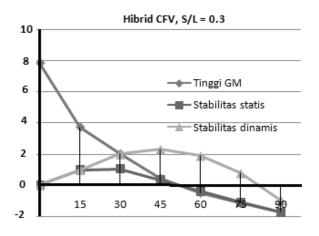


Figure 6. stability curve of Hibrid CFV SL = 0.3

analysis:

initial Stability of ship is positive, because the value of the angle 0^0 value of GM = 7,861. At the value of roll angle 15^0 value of GM fell to 3,747 and the return arm (GZ) has a value of 0.970 as well as the value of the dynamic stability = 0.970. On the roll angle 15 'static stability arm value equal to the value of dynamic stabilitas arms ship. GZ value = 0 at an angle of 53.57 shaky ', the value of GM = 0 at an angle of 52.28

© Marine Technology Centre, UTM

shaky', dynamic stability Sleeve value = 0 at an angle of 83.35 shaky '. This means that the ship is really sinking in value roll angle of 83.35 'because in essence it is a dynamic stabiltas energy reserves used to back mengolengkan ship in its original position. Value of the dynamic stability of the arm is an integral of the value of static stability. According to CB Barras, the measurement arm roll static stability at small angles (<15⁰) measured at Keel boats, while for large roll angles (>15⁰) measured at the center of gravity (KG) ship.

c. S/L = 0.4

Tabel 3 Result of stability calc. of Hibrid CFV S/L = 0.4

φ'	GM	Stab. Statis	Stab. Dinamis
		GZ	INT
0	17.586	0	0
15	5.848	1.515	1.515
30	3.288	1.644	3.158
45	1.165	0.824	3.982
60	-0.061	-0.052	3.930
75	-0.959	-0.926	3.004
90	-1.735	-1.735	1.269

Table 3 shows the results of stability calculations CFV Hybrid S / L= 0.4, calculated using the Froude-Krylov method, then from these results to curves stability as described in Figure 7

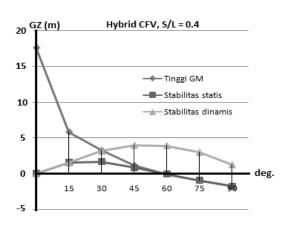


Figure 7. Stability Curve

analysis:

initial Stabilty of ship is positive, because the value of the angle 0 'value of GM = 17586. At the value of roll angle 15 'value of GM fell to 5,848 and the return arm (GZ) has a value of 1,515 as well as the value of the dynamic stability = 1.515. On the roll angle 15 'static stability arm value equal to the value of dynamic stabiltas arms ship. GZ value = 0 at an angle of 45.89shaky ', the value of GM = 0 at an angle of 45.74 shaky', dynamic stability Sleeve value = 1,269 m at an angle of roll 90 '. This means that the ship is really sinking in value roll angle> 90 'because it's intrinsically dynamic stabiltas an energy reserve that is used to return the ship to heel its original position. Value of the dynamic stability of the arm is an integral of the value of static stability. According to CB Barras, the measurement arm roll static stability at small angles (<15 ') measured at Keel boats, whereas for large roll angles (> 15 ') measured at the center of gravity (KG) ship.

d. Monohull - hybrid

Tabel 3 Result of stability calc. of Monohull-Hybrid

φ'	GM	Stab. Statis	Stab. Dinamis
		GZ	INT
0	-0.974	0.000	0.000
15	0.584	0.151	0.151
30	-0.116	-0.058	0.093
45	-0.819	-0.579	-0.486
60	-1.225	-1.061	-1.546
75	-1.522	-1.470	-3.017
90	-1.779	-1.779	-4.796

Table 4 shows the results of stability calculations Monohull-hybrid was calculated using the Froude-Krylov methods, the results described later became its stability curve as shown in figure 8.

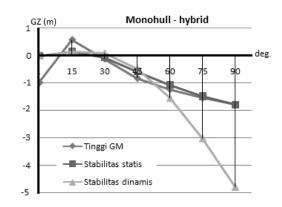


Figure 8. Stability Curve

Analisis :

initial Stabiltas of ship is negative, because the value of the angle 0 'value of GM = -0974. At the value of roll angle 15 'GM value increased to 0.584 and the return arm (GZ) has a value of 0.151 as well as the value of the dynamic stability = 0.151. On the roll angle 15 'static stability arm value equal to the value of dynamic

stabiltas arms ship. GZ value = 0 at 19:16 wobble angle ', the value of GM = 0 at 16:35 wobble angle', the dynamic stability Sleeve value = 0 at an angle of 42.59 shaky '. Since the beginning of the ship had experienced unstable equilibrium, so the stability condition of the vessel from the beginning was not bad need of further analysis.

4.3 Discussion

Resume

Descript	Initial	Capsize degree			
	Stab	GM	S-S	S-D	Remark
S/L=0.2 Positif		46,12'	38.70'	48,11'	Capsize
	Positif				degree
					48,11'
S/L=0.3 Positi		Positif 52.28'	53,57'	83.35'	Capsize
	Positif				degree
					83,35'
S/L=0.4	Positif	45.74'	45.89'	> 90'	Capsize
					degree >90'
Monohl	Negatif	16.35'	19.16'	42.59'	Capsize
					degree 0'

Note : GM=Distance of Gravity Metacentre, S-S=Static Stability, S-D=Dynamic Stability

5. Conclusions

The development of hybrid vessel gave a promising hope. Application of hybrid technology is very useful when applied to catamaran fishing vessels The Hybrid CFV S/L= 0.4 have capsizing degree more than 90' with initial stability is positive. KMt value is 17.586 m. . In more details, the catamaran has unique characteristics in terms of stability because the total width of catamaran is larger than that of equal monohull, this ship has better transverse stability.

Acknowledgments

The Authors would like to thank DP2M-Dikti of the Minister of Education and Culture of the Republic of Indonesia for funding the research under a research

References

- [1] Daniel, D and Chandra, H, An Investigation into the Application of Solar Cell as Energy Resource to Power Vesses without Fuel, Final Report of the PKPP Incentive Program (in Indonesian), 2010.
- [2] Al-Harahsheh, A and Shawabkah, R, SO2 Removal by Using Jordanian Oil Shale Ash, 27th Oil Shale Symposium, Colorado School of Mines, 15-17 October 2007.
- [3] Utama, IKAP and Molland, A F, The Powering of Future Ships Taking Into Consideration Economic Viability and Environmental Issues, ICSOT, Ambon, 7-8 November, 2012.
- [4] Daniel, D and Chandra, H, The Evaluation of Solar Power on Sea Trial Results of Catamaran Boat, Jurnal Kelautan Nasional (in Indonesian), 2011.
- [5] Satchwell, C J, Windship Technology and Its Application to Motor Ships, Transactions RINA, Vol. 131, 1989.
- [6] Molland, A F, Turnock, S R and Hudson, D A, Design Metrics for Evaluating the Propulsive Efficiency of Future Ships, IMDC, Trondheim, Norway, 2009.
- [7] Fry, E D and Graul, T (1972), Design and Application of Modern High-Speed Catamarans, Marine Technology, Vol.9, No.3, pp 345-357
- [8] Utama, I K A P, An Investigation into the Viscous Resistance Components of Catamarans, PhD Thesis, University of Southampton, UK, 1999.
- [9] Murdijanto, Utama, I K A P and Jamaluddin, A, An Investigation into the Resistance/Powering and Seakeeping Characteristics of River Catamaran and Trimaran, Makara Seri Teknologi, Vol 15, No. 1, April 2011

- [10] IMO (2000). Marine Environmental Protection Committee. 44th session available at: http: www.imo.org/meeting/44.html.
- [11] IMO. Guidelines on the method of calculation of the Attained Energy Efficiency Design Index
 (EEDI) for new ship. Resolution of the Marine Protection Environment Committee, MPEC212(63), 2012.
- [12] IMO. Guidelines on Survey and Certification of the Energy Efficiency Design Index (EEDI). Resolution of the Marine Protection Environment Committee, MPEC214(63), 2012.
- [13] Insel, M dan Molland, A F (1991), An Investigation into the Resistance Components of High Speed Displacement Catamarans, Meeting of the Royal Institution of Naval Architects.
- [14] Marchaj, C A, Sailing theory and practice, Adlard Coles ltd, 1977.
- [15] Claughton, A, Wellicome, J and Shenoi, R A (editors), Sailing yacht design: theory, Addison Wesley Longman Ltd, 1998.
- [16] Claughton, A, Wellicome, J and Shenoi, R A (editors), Sailing *yacht design: practice*, Addison Wesley Longman Ltd, 1998.
- [17] Nasirudin et al, Analysis of Size and Shape sail Type of Purse Seine Fishing Vessel; KM Maju Case Study.
 ITS,Surabaya, Indonesia, <u>anasirudin@na.its.ac.id</u> (in indonesia), 2009
- [18] en.wikipedia.org/wiki/*Electric_boat*, retrieved 1 August 2012.
- [19] Electrical Review Vol. 201 No. 7, 12 August 1977.
- [20] Ru-Min Chao, Shih_Hung Ko, Photovoltaic dynamic MPPT on a moving vehicle, SciVerse Science Direc Solar Energy 86, 2013
- [21] http://www.dasolar.com/solar-energy/solar-powered-boats

[22]<u>http://www.nauticexpo.com/prod/aussiecat/power-catamara</u> <u>ns-out-board-center-console-boats-twin-</u> engine – 20734 - 47262.html

- [23] Burnett, R F, *Wave energy for propelling craft nothing new*, the Naval Architect, November 1979.
- [24] Bose, N and Lien, J, *Energy absorption from ocean waves: a free ride for cetaceans*, Proceedings of the
- © Marine Technology Centre, UTM

Royal Society of London, Volume B 240, pages 591-605, 1990.

- [25] Vrooman, D, *Vibrating propeller*, US Patent 22, 097.Patented November 15, 1858.
- [26] Schulze, O, *Wave motor*, US Patent, 1,033,476, Filed January 5, 1911, Patented July 23, 1912.
- [27] Geoghegan, J J, Boat, moved only by waves, sails to a seafaring first, the New York Times, July 8, 2008.
- [28] Jakobsen, E, *The foil propeller, wave power for propulsion*, Second international symposium on wave and tidal energy, 1981.
- [29] Popular Science, *Wave runner*, March 2008, retrieved December 3, 2011.
- [30] Utama, IKAP, Murdijanto and Yoghi, A, Wave power mechanism to power catamaran, 1st APTECS, Surabaya, December 2009.
- [31] Geoghegan, J J, *Boat, moved only by waves, sails to a seafaring first,* the New York Times, July 8, 2008.
- [32] Setyawan, D, Utama, I K A P, Murdijanto, Sugiarso, A and Jamaluddin, A, *Development of catamaran fishing vessel*, IPTEK – the journal for technology and science, Vol. 21, No. 4, November 2010.
- [33] WINDTECH'85, International symposium on windship technology, University of Southampton UK, 1985.
- [34]. Barrass C. B., Ship Stability for Masters and Mates, Sixth edition – Consolidated 2006
- [35] Helmes T., Catamaran design, 2012]
- [36] Dynamics G., Vol. II Catamaran study, 1969
- [37] P I Santosa, I K A P Utama, W D Aryawan, D B Purwanto, R-M Chao, A Nasirudin, An Investigation into Hybrid Catamaran Fishing Vessel: Combination of Diesel Engine, Sails and Solar Panels, International Seminar on Applied Technology, Science, and Art (4th APTECS 2013).
- [38] IKAP Utama, PI Santosa, RM Chao, A Nasirudin, New Concept of sola-powered Catamaran Fishing Vessel,

2013

[39] Pramudya Imawan Santosa and I Ketut Aria Pria Utama, Further study into the development of hybrid catamaran fishing vessel, Oceanic International Seminar- Situbondo, 2013.